

Impact Protection Systems Engineered and Manufactured by the Pawling Corporation





Why Choose Pawling?

With over sixty-five years of experience, Pawling Corporation is a leading manufacturer of high-quality architectural products that will meet your material specifications as well as your design needs. We offer responsive, results-oriented design capabilities to satisfy any custom design requirement.



- Complete line of impact protection, entrance mats, athletic tile and parking products to protect your entire facility in any application
- Broad line of exceptional products to protect facilities front to back, inside and outside
- Custom-designed fabrications and colors based on your needs



Table of Contents

Alpar | 4 Pro-Tek[®] NXT | 5 1 Handrails | 6 2 Wall Guards | 12 3 Wall Coverings | 17 4 Corner Guards | 18 5 Door and Frame Protection | 24
6 Equipment and Cart Bumpers | 26
7 Heavy-Duty Bumpers | 28
8 Heavy-Duty Corner Guards | 31
9 Parking and Traffic Safety | 33
Color Selection Guide | 36

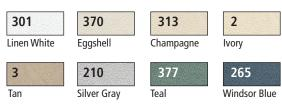
Rapid Response

Your planner forgot five corner guards in your project. Ten feet of wall guard needs replacement in the pediatric wing. You didn't think you'd need a handrail in that hallway, but now you realize you do. When you need almost instant wall protection, think Pawling and our Rapid Response program. We ship it in three days. Just look for the icon on our hand rails, corner guards, wall guards, and sheet wall covering, available in eight of our most popular colors. It's our guarantee and proof that we want to meet and exceed your expectations.


Need it quick?

That's what Rapid Response is for - contact your Pawling representative today for more information or log on to www.pawling.com

Available Colors




*Rapid Response wall guard, handrail, and corner guard orders are limited to a maximum of 50 pieces per profile, per color, in standard sizes listed. Wall covering orders are limited to 4' x 8' sheets and a maximum of two cases per thickness and color. CG-50 and CG-51 stainless steel corner guards are available undrilled in 4 foot lengths, 16 gauge type 304 stainless with a satin finish.









Pawling Corporation's subsidiary, Alpar Architectural Products, offers wall and corner guards and sheet wall protection made from a variety of environmentally friendly materials including deTerra[®] biobased polymer. DeTerra[®] biobased polymer is the construction industry's only fire-rated, biobased polymer and is made from more than 90% rapidly renewable materials.

More information available at www.alpararch.com

Alpar Architectural supports the local and national building communities through active participation in and financial support of the following organizations:













4

Pro-Tek[®] NXT



Pro-Tek® NXT

The *new standard* in impact protection.

Pawling is pleased to announce our new line of PVC free impact protection products created from a PETG compound. Pro-Tek[®] NXT is made from a BPT free, class A, non-halogenated fire retardant material. It is available in all our 60 standard colors with custom color matching to allow for vast design possibilities.

Pro-Tek[®] NXT products are offered in all our profiles and are interchangeable with older models. All of our popular handrails, wall guards, corner guards and wall coverings are available and come with our limited lifetime warranty.





Pro-Tek® handrails offer a wide variety of styles, colors and materials for all types of facilities, applications and budgets. A near endless list of product options including vinyl, all wood, or a combination of the two, grooved surfaces, 60 standard colors and custom color matching allow for an incredible wealth of design possibilities. The only limitation is a designer's imagination. In addition, many styles also feature a continuous security bracket.



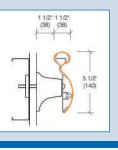


A uniquely attractive oval handgrip and Crescent® bumper guard highlights this handrail. Coordinate your facility design using BR-600V and our WG-5 and WG-7 Crescent® wall

60

guards, all three of which offer unlimited design options.

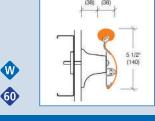
Dimensions: 1-1/2"D x 5-1/2"H Protection Level: Medium-Heavy Continuous Security Bracket: Yes



Breoot

Our BR-600C Crescent® handrail offers an attractive wood grip in up to 24 choices of wood and stain combinations. Wood brings an element of contrast and warmth to the vinyl bumper.

Dimensions: 1-1/2"D x 5-1/2"H Protection Level: Medium-Heavy Continuous Security Bracket: Yes









Wood available in Oak, Maple, Cherry or Ash species and in our 6 Adirondack® Wood Stains

Handrails





Our Endura Rail features the only aluminum reinforced return in the industry. Also available with a 2-1/4'' co-extruded accent stripe (BR-

532), co-extruded accent lines (BR-530X), or horizontal grooves (BR-530G), this series combines a nearly indestructible handrail with design flexibility.

Dimensions: 1-1/2"D x 5-1/2"H Protection Level: Heavy Continuous Security Bracket: Yes



60

This three-piece vinyl assembly allows for thousands of color combinations of the handrail, guardrail and enhancing thumb rail

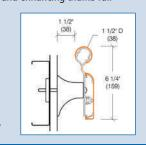
60

stripe in an attractive, durable design. The BR-400VG adds horizontal grooved accent lines on the lower guardrail for added texture and design contrast. Combine with WG-6 wall guard for a consistent presentation.

Dimensions: 1-1/2"D x 6-1/4"H

Protection Level: Medium-Heavy

Continuous Security Bracket: Yes



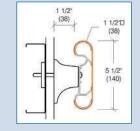


A universal handrail for all applications. Choose a smooth surface or the addition of grooves for added detail (BR-500G). Like the BR-530, the continuous security bracket is also available.

RR

60

Dimensions: 1-1/2"D x 5-1/2"H Protection Level: Medium-Heavy Continuous Security Bracket: Yes



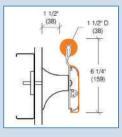


Powerful and attractive - another profile that provides a myriad of design options with the handrail strength you need. An attractive

W

wood handrail and thousands of color combinations for the vinyl guardrail and enhancing thumb strip, BR-400C, CR (Removable Wood Top), and CG (Grooved bumper rail) provide added richness to any design. Dimensions: 1-1/2"D x 6-1/4"H

Dimensions: 1-1/2"D x 6-1/4"H Protection Level: Medium-Heavy Continuous Security Bracket: Yes

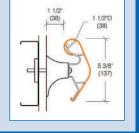






This simple profile has flex-action to fully absorb impact, making it ideal as both a handrail and crash rail. Match the BR-800 with our WG-30 wall guard for a coordinated design.

Dimensions: 1-1/2"D x 5-3/8"H Protection Level: Medium-Heavy Continuous Security Bracket: No





For a good power grip, choose the BR-1200 with a 1-1/2" diameter rail. Function, durability and affordability highlight this traditional handrail design.

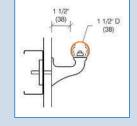
RR

60

Dimensions: 1-1/2"D

Protection Level: Medium

Continuous Security Bracket: No



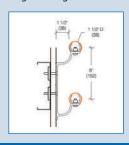


60

Ideal for healthcare, elder care or childcare facilities, these dual rails provide excellent grip location whether standing or sitting.

60

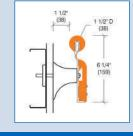
Dimensions: 1-1/2"D Protection Level: Medium Continuous Security Bracket: No



This attractive wood handrail and wall guard combination, with a design-enhancing thumb rail stripe in any of our 60 standard colors,

provides safety, support and protection in a stylish, rich profile. Two black horizontal bumpers on the wall guard add contrast and durability with extra protection from scratches.

Dimensions: 1-1/2"D x 6-1/4"H Protection Level: Medium Continuous Security Bracket: Yes







Red E-Clip



Wood available in Oak, Maple, Cherry or Ash species and in our 6 Adirondack® Wood Stains

60

W



Handrails

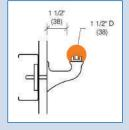




Our solid wood design with matching wood accessories is mounted on a heavy-gauge aluminum retainer for rail reinforcement. Available in a variety of wood species.

W

Dimensions: 1-1/2"D Protection Level: Medium Continuous Security Bracket: No

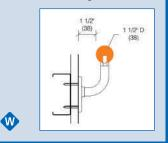






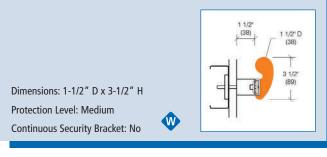
Add a touch of class to your wood handrail with our stylishly contrasting stainless steel returns, corners and mounting brackets.

Dimensions: 1-1/2"D Protection Level: Medium Continuous Security Bracket: No





Solid wood handrail adds style, provides safety, while maintaining a natural look.





A beautiful wood handrail/crash rail system with a flexible bumper for added protection. Four species of wood, each in six standard stain colors, 12 standard bumper colors and limit-less custom colors.

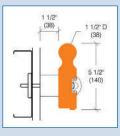
W

Dimensions: 1-1/2"D x 5-1/2"H

Protection Level: Medium

Continuous Security Bracket: No

12 bumper colors available: (White Sand, Eggshell, Ivory, Desert Sand, Tan, Beige Desert, Cordovan, Sage Green, Hunter Green, Windsor Blue, Blue Bird and Black)






Foundation[™] Series Handrails

Pawling's Foundation[™] Series handrail offers the Architect and Designer the versatility and flexibility to "build" the look they desire by selecting from a variety of shapes and materials to be featured on a versatile powder coated metal bracket (see our powder coat finishing choices on Page 39).

Combine a round or oval handgrip in real wood or vinyl with a 4" bumper guard in real wood, vinyl, or stainless steel to provide superior functionality and impact protection in a wide range of aesthetics within hospitals, nursing homes, offices, and all types of different facilities. The Foundation[™] Series offers Pawling's outstanding excellence in performance, design, and functionality.





Foundation Series handrail offers versatility and flexibility by "building" the look you desire. Combine an oval wood handgrip with a 4" wood bumper. Features: ADA Compliant, Wall returns - with hardware, Outside corners - with hardware, Inside corners mitered

Stock Lengths: Wood - random 6'-0" (1829) to 16'-0" (4877) or Aluminum: 12'-0" (3658)

Bracket: Powder coated aluminum with concealed wall mount hardware

Custom woods and stain colors available.



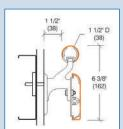
Foundation Series handrail offers versatility and flexibility by "building" the look you desire. Combine a round vinyl handgrip with a 4" vinyl bumper. Features: ADA Compliant, Class A

fire rating, Molded returns - with hardware, Molded outside corners - with hardware.

Stock Lengths: 12'-0" (3658)

Bracket: Powder coated aluminum with concealed wall mount hardware.

Custom colors available.









60



Foundation[™] Series Handrails





Foundation Series handrail offers versatility and flexibility by "building" the look you desire. Combine a round vinyl handgrip with a 4" wood bumper. Features: ADA Compliant, Class A fire rating, Molded returns - with hardware, Molded outside corners - with

W

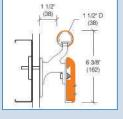
60

hardware. Stock Lengths: Wood - random 6'-0" (1829) to 16'-0" (4877) or Aluminum: 12'-0" (3658)

Bracket: Powder coated aluminum with concealed wall mount hardware

Custom woods and stain colors available.

Custom vinyl colors also available.





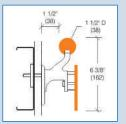
Foundation Series handrail offers versatility and flexibility by "building" the look you desire. Combine a round wood handgrip with a 4" stainless steel bumper. Features: Wood, Wall returns - with hardware, Outside corners - with hardware.

60

Stock Lengths: Wood: random 6'0" (1829) to 16'-0" (4877). Crash rail: stainless steel, type 304, chamfered edges, #4 satin finish

Bracket: Powder coated aluminum with concealed wall mount hardware

Custom woods and stain colors available.





Foundation Series handrail offers versatility and flexibility by "building" the look you desire. Combine a round wood handgrip with a 4" vinyl bumper. Features: ADA Compliant, Wall returns - with hardware, Outside corners - with hardware, Inside corners -

W

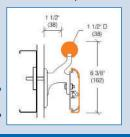
60

mitered Stock Lengths: Wood - random 6'0" (1829) to 16'-0" (4877), Bumper Guard - 12'0" (3658)

Bracket: Powder coated aluminum with concealed wall mount hardware

Custom woods and stain colors available.

Custom vinyl colors also available.





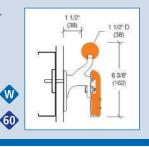
Foundation Series handrail offers versatility and flexibility by "building" the look you desire. Combine a round wood handgrip with a 4"wood

bumper. Features: ADA Compliant, Wall returns - with hardware, Outside corners with hardware, Inside corners - mitered.

Stock Lengths: Wood - random 6'0" (1829) to 16'-0" (4877), Bumper Guard -12'0" (3658)

Bracket: Powder coated aluminum with concealed wall mount hardware

Custom woods and stain colors available.





Wall Guards 2

Pro-Tek® wall guards run the gamut of sizes, shapes, colors and styles. In addition to our unique ability to protect all areas of any facility, the design flexibility of these products is limitless. We offer outstanding protection, thus dramatically reducing maintenance and repair expenses. Choose from rectangular or curved profiles, many with design options such as grooved surfaces, 60 standard colors and custom color matching. And our Red-E-Clip® installation option will stretch your budget by using a lightweight yet equally durable product that installs more guickly and easily than traditional aluminum retainers.

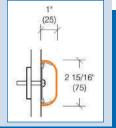


This versatile wall guard can be used as a wainscot cap, chair rail or crash rail. Multiple rows can provide maximum impact protection and decorative appeal. Also available with horizontal grooves (WGG-3).

Dimensions: 1"D x 2-15/16"H

Protection Level: Medium

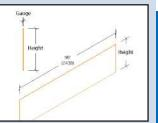
Retainer: Continuous Aluminum





Fabricated from our .040" and .060" gauge wall covering, these Class A fire rated rub rails are available in a height of 4", 6", and 8". **Dimensions: Variable**

Protection Level: Medium

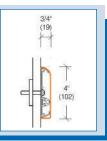




60

This uniquely designed wall guard can function equally well as a crash rail or a chair rail. It matches perfectly the style and form of our BR-400 series handrails, providing continuity of design when used together. Also available with horizontal grooves (WG-4 shown).

Dimensions: 3/4"D x 4"H Protection Level: Medium 60 RR Retainer: Continuous Aluminum





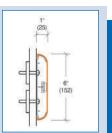
60 RR

RC

60

Versatile and durable, this wall guard gives a natural, congruous feel when combined with the BR-500 handrail. Also available with horizontal grooves (WGG-6) or co-extruded accent lines (WGX-6), this durable wall guard is available with our Red-E-Clip.

Dimensions: 1"D x 6"H Protection Level: Medium Retainer: Continuous Aluminum

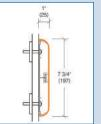


G-8, 80 Our most popular wall guard product, WG-8 offers heavy-duty impact protection for a larger surface area. The WG-8 is also available with our Red-E-Clip system and can also be

manufactured with horizontal grooves (WGG-8). Dimensions: 1"D x 7-3/4"H

Protection Level: Medium

Retainer: Continuous Aluminum



* WGG-4, WGG-6, 6C, WGX-6, 6C, and WGG-8, 8C are not part of our Rapid Response program





Red

E-Clip





Wood available in Oak, Maple, Cherry or Ash species and in our 6 Adirondack® Wood Stains

RC



Wall Guards





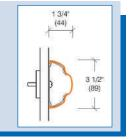
WG-35



60

This attractive, sculpted 'shell' design in heavy-duty rigid vinyl helps shield surfaces from vehicular and pedestrian traffic and abuse.

Dimensions: 1-3/4"D x 3-1/2"H Protection Level: Medium-Heavy Retainer: Continuous Aluminum





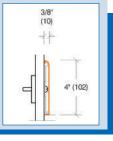
60

Effectively absorbs impact abuses by cleaning and other equipment with this 4" baseboard profile. The color choices coordinate and compliment all other $Pro\cdot Tek^{\textcircled{R}}$ wall and corner guard products.

Dimensions: 3/8"D x 4"H

Protection Level: Heavy

Retainer: Continuous Aluminum





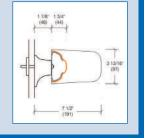


Our uniquely designed bed bumper corrals beds into place while protecting patient room headwalls. It also creates needed space for IV

60

racks and patient monitors by keeping beds away from the wall. Available with or without optional mounting bracket.

Dimensions: 7-1/2"D x 3-13/16"H Protection Level: Medium-Heavy Retainer: Continuous Aluminum





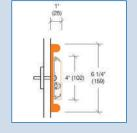
A rich wood frame combines with our rugged WG-4 for definitive beauty and impact protection. Choose from our standard 60 colors of

W

60

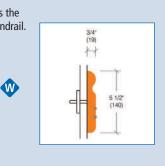
wallguard and 6 stain colors to integrate an attractive wood wallguard into any design.

Dimensions: 7/8"D x 6-1/4"H Protection Level: Medium-Heavy Retainer: Continuous Aluminum





This sculpted wood chair rail mirrors the shape and style of our BR-400W handrail. Two understated rubber strips offer protection and visual interest.



Dimensions: 3/4"D x 5-1/2"H Protection Level: Medium-Heavy

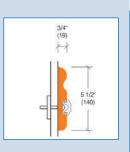


CRW-20 provides the perfect mate for our BR-5500 wood handrail in both shape and style, with the same flexible bumper for added durability.

Dimensions: 3/4"D x 5-1/2"H

Protection Level: Medium-Heavy

12 bumper colors available: White Sand, Eggshell, lvory, Desert Sand, Tan, Beige Desert, Cordovan, Sage Green, Hunter Green, Windsor Blue, Blue Bird and Black



Wall Guards 14











Wood available in Oak, Maple, Cherry or Ash species and in our 6 Adirondack® Wood Stains

W



Wall Guards





Our new CRW-30 wood wall guard presents a smaller wood wall guard design that is perfect for hotel corridors or conference room chair rails. The

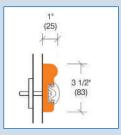
W

flexible bumper insert provides attractive, durable protection against service carts and chairs.

Dimensions: 1-1/8"D x 3-1/4"H

Protection Level: Medium-Heavy

12 bumper colors available: (White Sand, Eggshell, Ivory, Desert Sand, Tan, Beige Desert, Cordovan, Sage Green, Hunter Green, Windsor Blue, Blue Bird and Black





CRW-40 is designed to give a rich, warm feel to wall protection. As with CRW-20, CRW-30, CRW-60 and BR-5500, the flexible vinyl

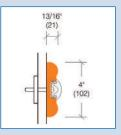
W

bumper is available in 12 standard colors or limitless custom color options.

Dimensions: 1-1/16"D x 4"H

Protection Level: Medium-Heavy

12 bumper colors available: (White Sand, Eggshell, Ivory, Desert Sand, Tan, Beige Desert, Cordovan, Sage Green, Hunter Green, Windsor Blue, Blue Bird and Black





The beauty of wood combined with the tough durability of rigid vinyl (EBT-30) is the hallmark of our new CRW-50 wall guard. Standard

60

W

60 vinyl color options, as well as any custom color you can dream up, allow for a broad range of design options.

Dimensions: 1-1/2"D x 3-3/4"H

Protection Level: Medium-Heavy



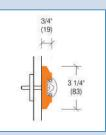
CRW-60 is our smallest wood option, with a classic chamfered profile. Durability is still a hallmark of this design, as it utilizes the same flexible bumper as other wood wall protection products.

W

Dimensions: 1-1/8"D x 3-1/4"H

Protection Level: Medium-Heavy

12 bumper colors available: (White Sand, Eggshell, Ivory, Desert Sand, Tan, Beige Desert, Cordovan, Sage Green, Hunter Green, Windsor Blue, Blue Bird and Black



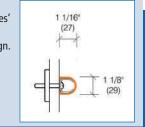


Wall Guards



This simple rounded profile can be used to protect walls, cashier islands, or nurses' stations from carts and equipment, or simply as an accent in your overall design.

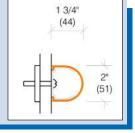
Retainer: Continuous Aluminum Dimensions: 1-1/16"D x 1-1/8"H Protection Level: Medium





60

A larger version of EB-25, WG-22 is perfect for use in many applications to protect against damage from carts, beds or chairs. The smooth finish helps maintain a clean aesthetic look.



Retainer: Continuous Aluminum Dimensions: 1-3/4"D x 2"H

Protection Level: Medium




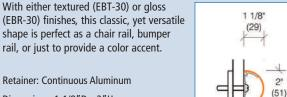
60

Steri-GuardTM crash rails, available in stainless steel or aluminum, provide easily maintained, indestructible protection for labs or hospitals where sterile environments are a concern.

Dimensions: 3-1/4"D x Height (2", 3", 4" and 6" standard rail heights available) Protection Level: Heavy

Material: Aluminum or Stainless Steel





Dimensions: 1-1/8"D x 2"H

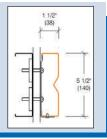
Protection Level: Medium



60

This stainless steel crash rail combines maximum impact protection with a clean, modern design. Stainless steel allows for use of harsh cleaners, while the V-groove design adds rigidity and visual interest.

Dimensions: 1-1/2"D x 5-1/2"H Protection Level: Heavy Material: Type 304 or 430 Satinless Steel with #4 Satin Finish



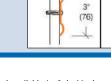


Clear polycarbonate rub rails won't distract from the décor yet offer complete impact protection. Eight-foot lengths are available in 3" or 4" widths. Dimensions: 5/16"D x 3"H

Protection Level: Medium

Colors: Clear

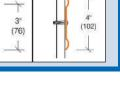
60



5/16

(8)

XX



5/16"

(8)

11



3 1/4*

(83)



Available

Rail Heigh

(51)

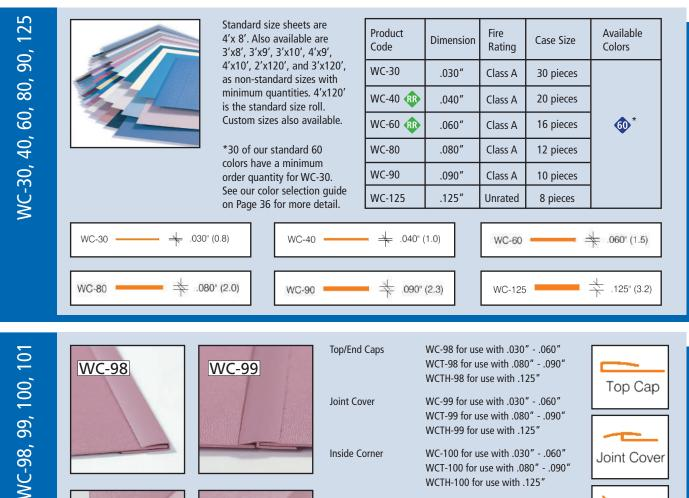
2 (51) 3" (76) 4" (102) 6" (152)





3 Wall Coverings

Pro-Tek® vinyl wall covering can be suited for a broad range of applications, from corridor wainscot and patient room walls, to back-of-house areas and slop sink backsplashes. Or it can simply be used as a finishing touch to complete a unified presentation in wall protection system designs. From the thinnest .030" gauge to our indestructible .125" sheet, used at wainscot height or full wall height, our wall covering can protect your walls, doors and cabinetry in any facility, and any application, all while providing added texture and color to whatever design scheme you choose. Available in a myriad of sheet sizes and rolls, 60 standard colors, and any custom color you can dream of, Pro-Tek® wall covering has the versatility to serve your needs.





Inside Corner

Outside Corner



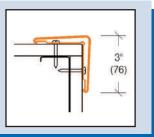
Pawling's line of corner guards leads the industry in its breadth of application, with suitable options for protecting every type of facility and every application. Whether for a healthcare, educational, municipal or commercial building, you can rely on Pawling's Pro-Tek[®] corner guards to protect your building from front to back. Choose from flush-mounted or surface-mounted corner guards with styles including vinyl retainers, rigid vinyl, polycarbonate, stainless steel, aluminum, rubber and recycled HDPE (see our Heavy-Duty Impact Protection options for the latter two products). Most styles are available in multiple sizes, angles, and colors for perfect coordination with the rest of our impact protection product line.





CG-10 is our 90° surface mounted vinyl corner guard. The standard CG-10 comes with an aluminum retainer while the CG-10R uses a recycled vinyl retainer. Available in custom color fabrication. Custom corner angles can also be accommodated.

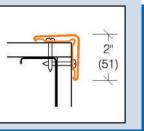







For areas with less traffic, our 2" wing corner guard provides the protection needed in a size designed to blend easily into your décor. Our standard CG-20 has an aluminum retainer and our CG-20R has a recycled vinyl retainer.

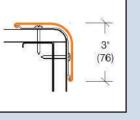






Our bull nose 3" wing corner guard provides effective protection with a smooth, rounded corner for great design flexibility and takes away the harsh edges.







Red E-Clip



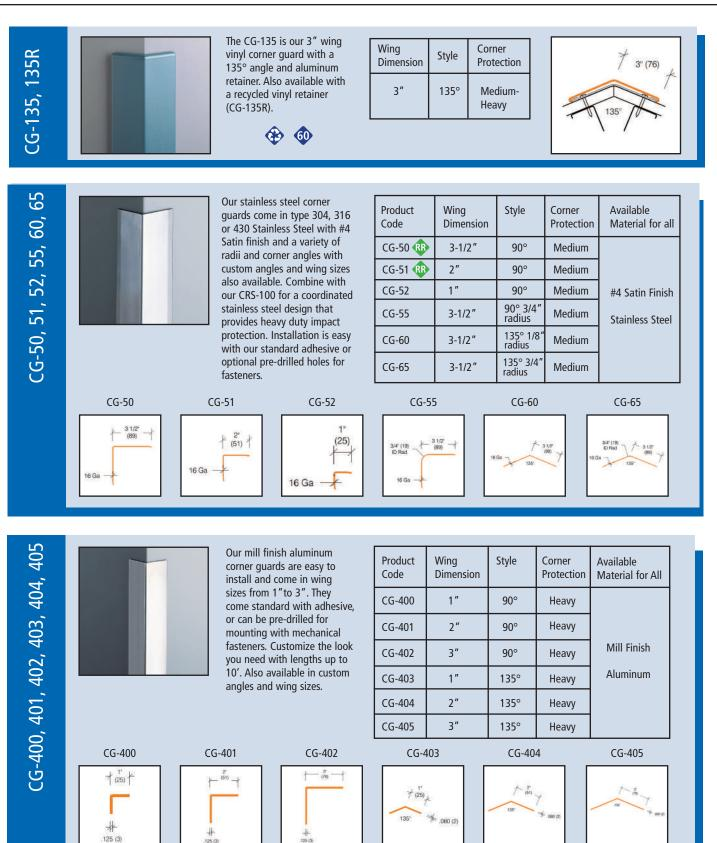


Wood available in Oak, Maple, Cherry or Ash species and in our



CG-11, 11R	Our CG-11 gives your end wall partitions extra protection with two CG-20 2" wing corner guards with aluminum retainers and our rigid wall covering strip as filler. Also available with a recycled retainer (CG-11R).Image: the two		Wing Dimension 2" wings; can fit partition up to 9" wide	End End	Corner Protection Medium- Heavy		2' (51) - Varies
CG-34, 12, 13, 14, 1245	CG-34	Our rigid vinyl corner guards come in 90° or 135° angles and wing sizes from 3/4" to 4". The smallest wing (CG- 34) is installed with double- faced tape or adhesive, but all other styles come with the option of adhesive, double-sided tape or mechanical fasteners using pre-drilled holes. CG-12 CG-13	Product Code CG-34 CG-12 CG-13 CG-14 CG-1245	Wing Dimension 3/4" 1-1/2" 3" 4" 1-1/2" CG-14	Style 90° 90° 90° 135°	Corner Protection Medium Medium Medium	Available Colors 60 CG-1245
CG-16, 17, 18, 19, 23, 24, 25	$\begin{array}{c c} \hline & & \hline \\ \hline & & \\ \hline \hline & & \\ \hline \hline & & \\ \hline & & \\ \hline \hline & & \\ \hline \hline \\ \hline & & \\ \hline \hline \\ \hline & & \\ \hline \hline \hline \\ \hline \hline \hline \hline \hline \\ \hline \hline$	Our clear polycarbonate corner guards allow your décor to shine through. Or choose from nine additional color options. With three angles, two wing sizes and two standard lengths (4'or 8'), these corner guards provide a medium level of protection with numerous design choices. CG-18 CG	Product Code CG-16 CG-17 (1) CG-18 (1) CG-19 CG-23 CG-24 CG-25 -19	Wing Dimension 3/4" 1-1/8" 2-1/2" 2-1/2" 21/2" 2" 3" CG-23 CG-23	Style 90° 90° 135 90°1/2″ 90°	Clea Clea Whit Gree radius	lable Colors for All r, Black, Ivory, Linen, e, Tan, Brown, Gray, n, Pastel Blue, Polar e CG-25





* CG-50 and CG-51 stainless steel corner guards are available undrilled in 4 foot lengths, 16 gauge type 304 stainless with a satin finish.

Rapid Response Red E-Clip 60 Standard 60 Colors Wood available in Oak, Maple, Cherry or Ash species and in our 6 Adirondack® Wood Stains







CGWS-275 CGWS-275-135		A refined wood profile v a sturdy stainless steel in to deflect tough impacts or 135° angles, each wit a top and bottom stainle steel cap. Material: Type 304 or 430 Stainless Steel with #4 Satin Finish	nsert Cod s. 90° Cod th ess CGW 275-	/S-275 /S-	Wing Dimension 3/4" 1-1/2"	Style 90° 90°	Corner Protection Medium Medium		2 3/4 (70) 4 4 4 3/4" (19)
CGWS-275B		Refined wood profile a bullnose, sturdy sta steel insert. Material: Type 304 or 4 Stainless Steel with #4 Finish	ainless 430	Wing Dimen 2-3/4		e Pro	rner otection leavy	-	3/4" (19) Rad 2.7500 (70)
0, 500EW, 510, 510EW, 525, 525EW	custom angles and wing sizes well. Available as type 304 or finish, these corner guards are	430 stainless steel with #	y to heavy dard led for nical ional ive. bu need 4' & 8'. imodate nents as 44 satin	CG-5 [°] CG-5 [°] CG-5 [°]	Din 00 3 00EW 3 10 1 10EW 1 25 1	ng nension -1/2" -1/2" 2" -1/2" -1/2"	Style 90° Endwall 90° Endwall 90°	Corner Protection Heavy Medium Heavy Heavy Medium	Available Material Stainless Steel Stainless Steel Stainless Steel Stainless Steel Stainless Steel
CG-500, 500EW,	CG-5	16 Ga	5/8" (16) + 1 CG-5	-510 + (6 Ga 510EW	2" 51) /-		5/8" (16)	CG-525	
		16 Ga		16 Ga 1/4" (133 Minimum	*		5/ (1 (38) (38)	6) /	16 Ga






Standard angles for our 3" and 2" wing corner guards are 90°,but we will custom fabricate flush-mounted corner guard to any angle required from 45° to 160°.



Product Code	Wing Dimension	Style	Corner Protection
CG-7	3″	90°	Med-Heavy
CG-72	2″	90°	Med-Heavy

Cove-base Installation / Aluminum Insert

2'(51)

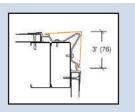



Flush mounted stainless steel corner guard. A perfect pair is our Steri-guard[™] (CRS-100).

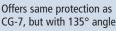
Material: Type 304 or 430 Stainless Steel with #4 Satin Finish

Product Code	Wing Dimension	Style	Corner Protection
CG-7S	3″	90°	Heavy
CG-72S	2″	90°	Heavy

Cove-base Installation / Aluminum Insert





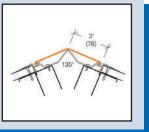


60

ection as	Wing
35° angle.	Dimension
	2.1

 Ning Dimension	Style	Corner Protection
3″	135°	Med-Heavy

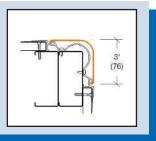




For a softer more gradual corner. The bullnose CG-32 has a 90° corner with a 15/16" radius cover. The "flex action" of the vinyl cover deflects energy and helps absorb impact. Cove-base Installati

Wing Dimension	Style	Corner Protection
3″	90° Bull- nose	Med-Heavy

Cove-base Installation / Aluminum Insert





This custom fabricated end wall protector can be fitted for partitions up to 7-1/4" wide. Two internal bumpers offer the impact absorption necessary for vulnerable end wall partitions.

60

Wing Dimension	Style	Corner Protection
1-5/8″	End Wall	MedHeavy

Cove-base Installation / Aluminum Insert

22 Corner Guards





Red

E-Clip



Wood available in Oak, Maple, Cherry or Ash species and in our 6 Adirondack® Wood Stains





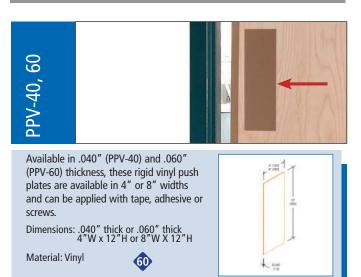
CGF-7, 72	Our flush-mounted corner guards with fire barriers will protect your corners, and help protect your patients, tenants or employees from fire, with 3" or 2" wings. Fire Rating: 1 layer dry wall = 1 hour 2 layers drywall = 2 hours	Product CodeWing DimensiCGF-73"CGF-722"Cove-baseInstallation	90° Med-H	Heavy Heavy
CGF-75	CG-75 offers the same protection as CG-7, but with a 135° angle. Fire Rating: 1 layer dry wall = 1 hour 2 layers drywall = 2 hours	Wing Sty Dimension Sty 3" 13 Cove-base Installation	5° Med-Heavy	
CGF-32	For a softer, more gradual corner, use our bullnose CG-32 90° corner guard with a 15/16 "radius corner. The "flex action" of the vinyl cover deflects energy and helps absorb impact. Fire Rating: 1 layer dry wall = 1 hour 2 layers drywall = 2 hours	Wing Dimension Sty 3" 15/ rac	o 6" Med-Heavy us	┘│└─┞
CGF-888	CGF-888 is custom made to your wall dimensions, up to 7-1/4" wide, for a perfect fit. Fire Rating: 1 layer dry wall = 1 hour 2 layers drywall = 2 hours	Wing Dimension Sty 1-5/8" Er W Cove-base Installation	d III Med-Heavy	

Door and Frame Protection



PAWLING


It's easy to forget how vulnerable doors and entryways are to potential damage from equipment and pedestrian traffic. Pawling's door and frame protection helps reduce costly maintenance and repairs that come as a result of normal, day-to-day abuse. Available in a virtually unlimited variety of sizes, some of these accessories can be customized to unusual or artistic shapes that further enhance your facility's décor.






Dimensions: DKP-10: 11-1/4"W x 6-3/8"H DKP-12: 12"W x 3-3/16"H

Material: Vinyl Colors: Ivory, Tan, Brown, Eggshell





Protect your door's most vulnerable area with this one-of-a-kind kick plate. Available in both .060" and 040" thickness , it can be customized with one or two bends to wrap around and protect the door edge as well. Dimensions: .040" or .060" thick in custom width and height Material: Vinyl

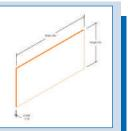




This heavy-duty kick plate is custom cut to ensure optimum performance. Adhesive supplied for installation; drilling optional. Also available with one or two bends.

Dimensions: 16 gauge thickness; and custom width and height

Material: Type 304, 430 Stainless Steel with #4 Satin Finish



laboratories and medical facilities where cleanliness is an important issue. Adhesive supplied for installation; drilling optional.

Use for extra protection; also excellent for

Dimensions: 16 gauge thickness; custom width and height

Material: Type 304, 430 Stainless Steel with #4 Satin Finish



RR

Red E-Clip



Wood available in Oak, Maple, Cherry or Ash species and in our 6 Adirondack® Wood Stains

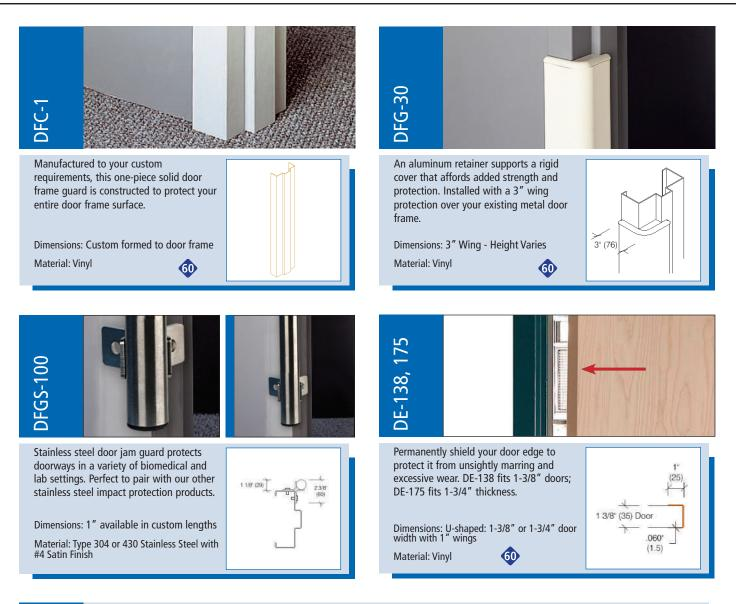


24

PPS-16

Door and Frame Protection

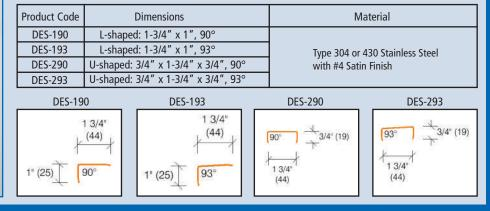




DES-190, 193, 290, 293



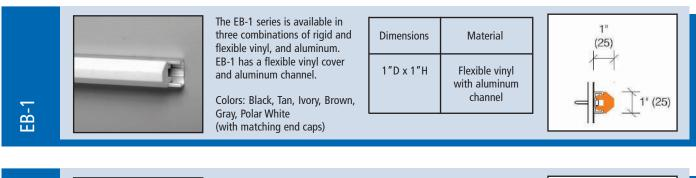
Choose the profile that suits your needs. DES-190 and DES-193 protect the edge and one side of a door; DES-290 and DES-293 wrap around to protect the edge and two sides. Adhesive is supplied for installation (drilling optional).






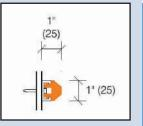
6 Equipment and Cart Bumpers

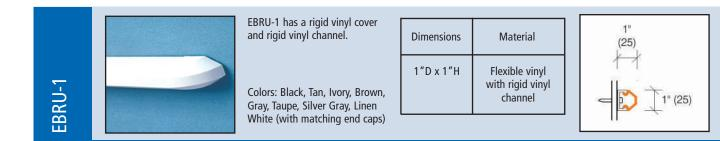
Protect more than your walls with our line of cart and equipment bumpers. Pro-Tek® protection goes the extra mile when you ensure the edges of your cart and equipment have the same safeguards as other areas of your facility. These versatile products can also be mounted on nurse stations, or retail counters and islands to protect from cart damage. Coordinate with other impact protection profiles to maintain a common theme and décor.





RF-1 has a flexible vinyl cover d rigid vinyl channel.	Dimensions	Material	
lors: Black, Tan, Ivory, Brown,	1″D x 1″H	Flexible vinyl with rigid vinyl channel	<
ay, Polar White ith matching end caps)			







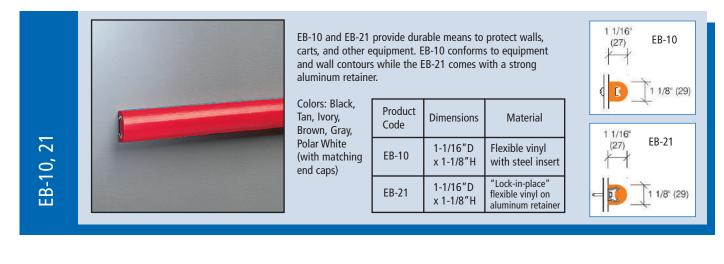






Equipment and Cart Bumpers

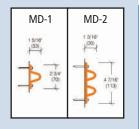


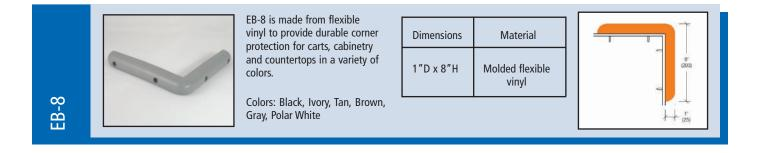


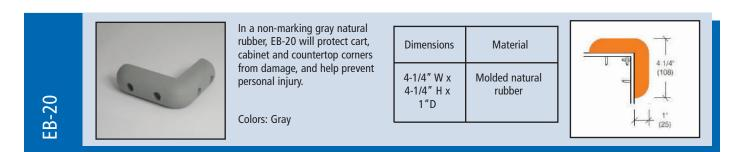


Excellent for marine and industrial applications, this series has surface areas of 2-3/4" or 4-7/16". These flexible vinyl bumpers provide the protection you need. Colors: Black, Tan, Brown, Gray, White, Safety Yellow (with black end caps)

	Product Code	Dimensions	Material] [2
2	MD-1	1-5/16″D x 2-3/4″H	Single-Bulb Flexible Vinyl		1
	MD-2	1-3/16″D x 4-7/16″H	Double-Bulb Flexible Vinyl		-









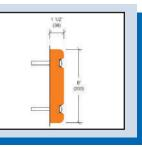
7 Heavy-Duty Bumpers

Pro-Tek's® Heavy-Duty Wall Guard Series features superior protection from damage caused by all types of traffic. Our proprietary compounds provide chemical and UV stability suitable for most commercial and industrial applications. Whether it's a warehouse, parking garage, loading dock or other high-traffic area, Pro-Tek® Heavy-Duty Wall Guards will do the job right—protecting both your people and your property.



Used extensively in parking garages, industrial plants, warehouses, and building service areas, the E-1 can be wrapped around cylindrical columns of 18" diameter or greater. Use it to protect the entire environmentflat or curved. Colors: Black

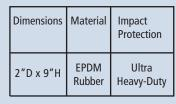
Dimensions	Material	Impact Protection
1-1/2″D x 8″H	EPDM Rubber	Ultra Heavy-Duty

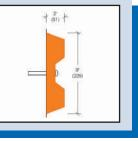


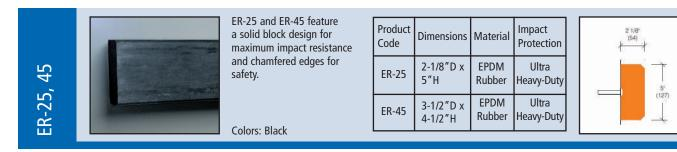


Similar to our E-1, but larger still for maximum surface protection (9"). This popular chamfered profile offers an added aesthetic value while still providing excellent protection for walls and vehicles.

Colors: Black



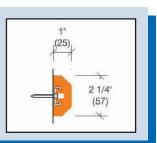






Mounted on an aluminum retainer, the EB-15 offers excellent abrasion resistance and weather resistance. The retainer is easily installed with no visible hardware. Molded urethane end caps and outside corners provide a finished look. Colors: Black

Dimensions	Material	Impact Protection
1 ″D x 2-1/4″H	EPDM Rubber	Heavy-Duty











Wood available in Oak, Maple, Cherry or Ash species and in our 6 Adirondack® Wood Stains



Heavy-Duty Bumpers



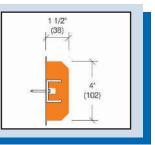
E-2	For good weather resistance and a non-marking surface, choose our urethane E-2 wall guard with matching molded end caps and outside corners. Colors: Charcoal	Dimension 1-3/4"D 8"H	ns Material Impac Protec X Urethane Heavy	tion	
MD-5	The MD-5 is designed for maximum roll action and provides good weather resistance. This extruded natural rubber wall guard with molded urethane end caps provides excellent protection in service corridors and other "back-of-house" applications. Colors: Black, Gray	Dimensio 3″D x 5″	ns Material Impac Protec H Natural Heavy	ction	
WT-20, 25, 30	Our wing-type bumper combines the impact absorption of a hollow cylindrical design with the ease of wing-mounted installation. Colors: Black WT-20	Product Code WT-20 WT-25 WT-30 WT-25 2 1/2 4 (64) +		Material EPDM Rubber EPDM Rubber EPDM Rubber WT-30	Impact Protection Heavy-Duty Ultra Heavy-Duty Heavy-Duty
D-2, 3, 4, 6	Vehicles will find extra cushioning from these D-shaped bumpers. Made from EPDM rubber, these bumpers range in size from 2" to 6" Colors: Black D-3	Product Code D-2 D-3 D-4 D-6	1-3/4"D x 2"H 3"D x 3"H 4"D x 4-1/4"H	Impact Protection Medium Heavy-Duty Ultra Heavy-Duty Ultra Heavy-Duty D-I	





The maximum cushioning effect of the EB-4 safeguards property in a variety of areas. Like the smaller version EB-15, it has good abrasion and weather resistance and is equally easy to install. Molded end caps and outside corners complete the installation. Colors: Black

	Dimensions	Material	Impact Protection
	1-1/2″D x 4 ″H	Urethane	Medium

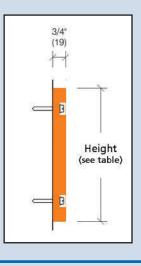




An environmentally friendly alternative to rubber, these 3/4" thick Pro-Tek[®] Earth™ profiles are excellent options for moderate to heavy-duty abuse areas, such as service corridors or "back-of-house" applications. Made of 100% recycled high-density polyethylene (HDPE).



Colors: Pro-Tek[®] Earth[™]

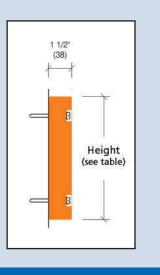


Dimensions Material Impact Protection Code PEW-14 3/4"D x 3-1/2"H **Recycled HDPE** Heavy-Duty PEW-16 3/4"D x 5-1/2"H **Recycled HDPE** Heavy-Duty **PEW-18** 3/4"D x 8"H **Recycled HDPE** Heavy-Duty **PEW-110** 3/4"D x 9-1/2"H **Recycled HDPE** Heavy-Duty **PEW-113** 3/4"D x 12-1/2"H **Recycled HDPE** Heavy-Duty **PEW-118** 3/4"D x 18"H **Recycled HDPE** Heavy-Duty

Pro-Tek[®] EarthTM 1-1/2" thick wall guards will protect your facility in even the heaviest abuse areas, such as factories, warehouses, and loading docks. Just like our 3/4" thick Pro-Tek[®] EarthTM products, these are made of 100% recycled high-density polyethylene (HDPE).

		(()	Colors: Pro-lek [®] Earth [™]
Product Code	Dimensions	Material	Impact Protection
PEW-24	1-1/2"D x 3-1/2"H	Recycled HDPE	Heavy-Duty
PEW-26	1-1/2″D x 5-1/2″H	Recycled HDPE	Heavy-Duty
PEW-28	1-1/2″D x 7-1/2″H	Recycled HDPE	Heavy-Duty
PEW-210	1-1/2″D x 9-1/2″H	Recycled HDPE	Heavy-Duty
PEW-212	1-1/2″D x 11-1/2″H	Recycled HDPE	Heavy-Duty

 \mathbf{A}



PEW-24, 26, 28, 210, 212

PEW-14, 16, 18, 110, 113, 118

30












Wood available in Oak, Maple, Cherry or Ash species and in our 6 Adirondack® Wood Stains





8 Heavy-Duty Corner Guards

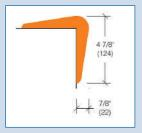
When you need maximum impact protection in your commercial or industrial environment, turn to Pawling's line of Pro-Tek[®] Heavy-Duty Corner Guards. Protect columns in a retail environment and corners in your parking garage or storage facility. Whether it's loading docks, warehouses or in-plant offices that need protection, our Heavy-Duty Corner Guards will complete your design in a variety of wing sizes and colors.



CG-1's natural rubber blend provides high-impact resistance in a non-marking material. Available in lengths from 4'to 12', our most

popular heavy-duty corner guard can be used in any application, inside or out.

Colors: Gray Material: Natural Rubber Wing Size: 4-7/8" Mounting: Adhesive or Mechanical





Made with SBR rubber, this 4-5/8" wing corner guards offer durable protection in different environments. Use CG-2 for

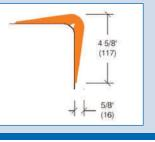
interior installations. CG-2E is perfect for interior or exterior environments.

Material: SBR Rubber (CG-2) EPDM Rubber (CG-2E)

Wing Size: 4-5/8" Mounting:

Adhesive or Mechanical

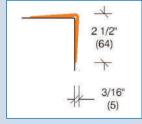
Colors: Black





CG-3 combines the reduced cost of flexible vinyl with a variety of color options to handle all kinds of heavy-duty impact protection applications.

Colors: Black, Ivory, Tan, Brown, Gray, Yellow, Polar White Material: Flexible Vinyl Wing Size: 2-1/2" Mounting: Adhesive



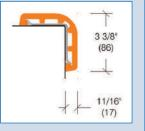




CG-4 combines the durability and impact resistance of EPDM rubber with the convenience of a retainer/snap-on-cover installation. Comes complete with black urethane end

caps for a finished look.

Colors: Black Material: EPDM Rubber/ Galvanized Steel Wing Size: 3-3/8" Mounting: Mechanical Fasteners in Galvanized Steel Retainers



Rapid

Response

RR



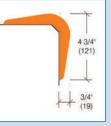
Another natural rubber blend corner guard this time in a 4-3/4" wing size. CG-5 features a non-marking gray color and special chamfered corners in either 4'or 8'lengths.

Mounting:

Adhesive or

Mechanical


Colors: Gray Material: Natural Rubber Wing Size: 4-3/4"





CG-9 is our smallest and most inexpensive flexible vinyl corner guard, and is available in a seven different colors.





Our largest flexible vinyl heavy-duty corner guard, the CG-15 has a 4" wing and provides durable protection for both interior and exterior installations.

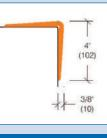
Colors: Black, Tan, Brown, Gray, Safety Yellow Material: Flexible Vinyl

Red

E-Clip

RC

Wing Size: 4" Mounting: Adhesive





Wood available in Oak, Maple, Cherry or Ash species and in our 6 Adirondack® Wood Stains





9 Parking and Traffic Safety

Vehicular traffic poses a myriad of problems and concerns for many types of facilities. Pawling Corporation's line of heavy-duty impact protection products and vehicle control accessories addresses these hazards by making your environment safer for vehicles and people, not to mention extending the life of your facility, and reducing costly repair and maintenance problems.

Pro-Tek® products are designed to safeguard walls, corners, and columns exposed to vehicular traffic, and to control vehicle movement to reduce the incidence of personal injury to employees, customers, and pedestrians. Tell us what your impact protection and vehicle control issues are, and let us suggest a comprehensive system utilizing Pro-Tek® products to protect your facility, vehicles, and people. See for yourself the difference that Pro-Tek® products can make.

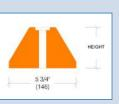


Color: Safety Yellow, Handicap Blue, White, Black or Gray Weight: 32 lbs./Ea. (PB-1) 25 lbs./Ea. (PB-2) Stock Length: 70"

Height: 3 1/2" (PB-1), 3 1/8" (PB-2)

Material: 100% post-consumer, postindustrial recycled plastic

Installations: Concrete: Lag Bolts Asphalt: Spikes/galvanized truss/plates for adhesive installation to concrete





Color: Safety Yellow

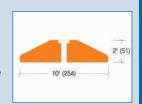
Weight: 70": 28 lbs./Ea. or 106": 48 lbs./Ea.

Material: 100% post-consumer, postindustrial recycled plastic

Stock Length: 70", 106"

Features: Economical, Easy portability

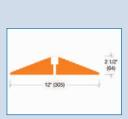
Installations: Concrete: Lag Bolt/Butyl Tape Asphalt: Ground Spike/Butyl Tape





Color: Orange Weight: 20 lbs./Each Material: Molded Urethane Stock Length: 4 ft. Features: Modular interlocking sections ribbed surface. Installations: Loose-lay optional 3/16"

proof coil chain.





Parking and Traffic Safety

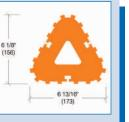


SC-2



All purpose style suitable for aircraft and medium sized trucks. EPDM rubber compound offers outstanding weathering characteristics and resistance to petroleum fuels, including jet fuel. High visibility orange hi-lite strips on 2 sides. Custom lengths up to 12'0".

Colors: Black, Safety Yellow Weight: 9 lbs./lin.Ft.

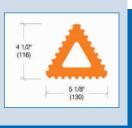


RR



Versatile design for use with trucks, aircraft, large pipe, recreational vehicles and at most industrial dock locations. EPDM rubber compound offers outstanding weathering characteristics and resistance to petroleum fuels, including jet fuel. Custom lengths up to 12'0' Colors: Black, Safety Yellow

Weight: 9 lbs./lin.Ft.







Red

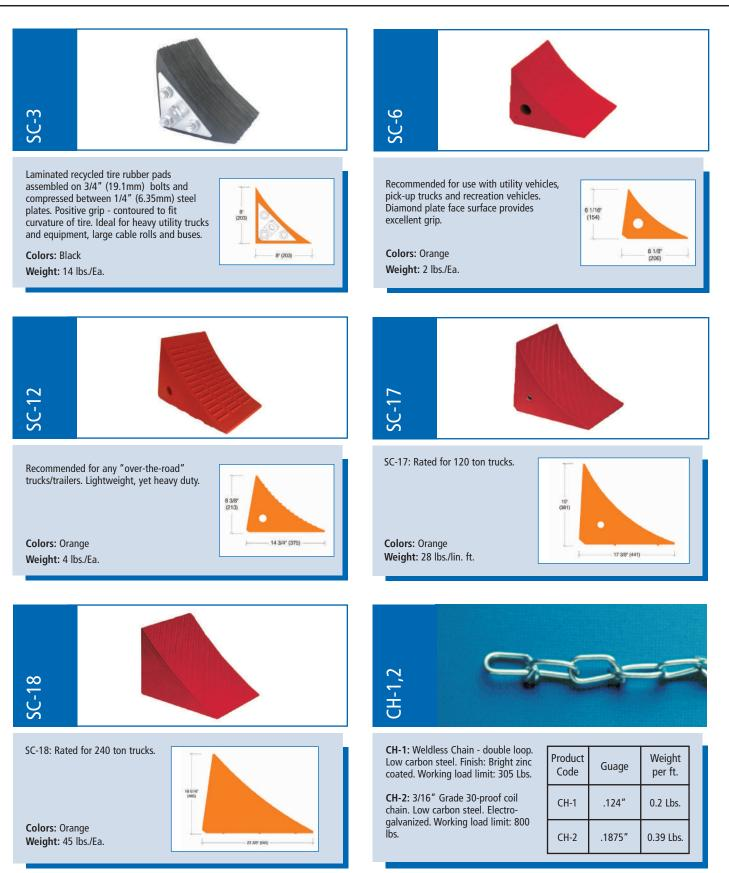
E-Clip

Wood available in Oak, Maple, Cherry or Ash species and in our 6 Adirondack® Wood Stains



Parking and Traffic Safety







60 Standard Colors



*Minimum order quantities for WC-30 sheets apply.

Due to a limitation of printing, colors are representational only and may vary. Please request a sample when choosing final colors.



60 Standard Colors

385	373	377	156	520	297
Beige Desert	English Rose	Teal	Hunter Green*	Brittany Blue*	Chinchilla*
269	304	382	29	583	210
Ecru	Victorian Rose*	Stormy Blue*	Blue Ice*	Alexis Blue*	Silver Gray
494 Lavender Heather*	380 Cordovan*	371 Sage Green	369 Blue Fog	176 Taupe	289 Pearl Gray
366 Soft Peach*	22 Woodlands*	376 Pale Jade*	265 Windsor Blue	238 Bone	5 Gray
381 Dawn*	293 Sea Foam*	300 Grotto*	490 Blue Bird	483 Harvard Gray*	1 Black*

*Minimum order quantities for WC-30 sheets apply.


Due to a limitation of printing, colors are representational only and may vary. Please request a sample when choosing final colors.



Pro-Tek[®] Earth[™]







Caroline Red



E17

Dark Teak



Cedar



Light Oak



Weathered Wood



Sand





Gray



Dark Gray



Black



Turf Green

Adirondack® Wood Stains





Early American



Light Cherry



Dark Cherry



Walnut




Cordovan

*Many of our wood products can be manufactured using custom woods or custom stains. For details on how we can accommodate your custom design needs contact your Pawling representative today.

Due to a limitation of printing, colors are representational only and may vary. Please request a sample when choosing final colors.



Heavy-Duty Corner Guards and Parking and Traffic Safety



Powder Coat Finishes



Bronze Hammertone



Gray Hammertone

91



Silver Hammertone



Blue Hammertone




Green Hammertone



Gray Hammer



*Due to a limitation of printing, colors are representational only and may vary. Please request a sample when choosing final colors.







ALLPLASTICS ENGINEERING PTY LTD

Unit 20, 380 Eastern Valley Way CHATSWOOD NSW 2067

P: (02) 9417 6111 F: (02) 9417 6169 Email:sales@allplastics.com.au

Web: www.allplastics.com.au



©2014 The Pawling Corporation Pawling Corporation reserves the right to discontinue or modify a design without prior notice.