ALUCOBOND'S DISTINCT ADVANTAGES MAKE SPECIFYING EASY



PROVEN QUALITY

- ALUCOBOND® is the original and the world's most widely recognised aluminium composite panel.
- Manufactured since 1969 by one of the world's largest and longest established aluminium producers, 3A Composites.
- ALUCOBOND® has a factory applied coil coated fluoropolymer paint finish; recognised and proven worldwide as the best architectural coating available today for all climatic and environmental conditions.
- ALUCOBOND® is very cost effective, even in the most complex situations.
- Numerous prestigious projects have been carried out in Australia using ALUCOBOND® since 1979.

COLOURS

Available in over 80 colours/finishes including:
 Standard colours, Clear Anodised, Complimentary
 colours, Spectra Colours, NaturAL and TimberAL finishes.
 Some colours/finishes are subject to minimum
 quantity requirements.

WIDE RANGE OF SIZES

 ALUCOBOND® is available in a wide range of sheet sizes and thicknesses.

FEATURES & APPLICATIONS

- ALUCOBOND® is lightweight, extremely flat and rigid.
- ALUCOBOND® has excellent vibration dampening characteristics.
- ALUCOBOND® can be bent, curved or shaped to any angle.
- ALUCOBOND® can be used as a fascia, as a cladding panel, for interiors or signage.
- ALUCOBOND® is ideal to fit into any curtain walling system.

PROMPT DELIVERY

 Substantial stocks of ALUCOBOND® are kept at our warehouses in Brisbane, Sydney Melbourne and Perth.

TECHNICAL SUPPORT

Free technical support and backup available.
 Just call the ALUCOBOND® office nearest to you.

AUSTRALIA'S MOST POPULAR COMPOSITE PANEL ONLY AVAILABLE FROM ALUCOBOND ARCHITECTURAL

Distributed by:



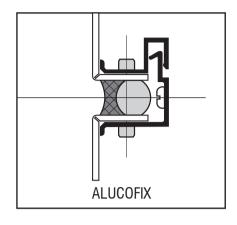
ALUCOBOND ARCHITECTURAL

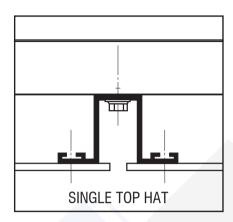
A Division of Halifax Vogel Group Pty Limited
T VICTORIA: (39) 3934 3130
T NEW SOUTH WALES: (02) 8525 6900
T QUEENSLAND: (07) 3718 2360
T WESTERN AUSTRALIA: (08) 9494 0100
T SOUTH AUSTRALIA: (08) 8348 6800
E info@alucobond.com.au
W www.alucobond.com.au

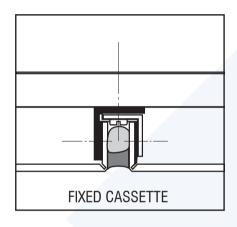


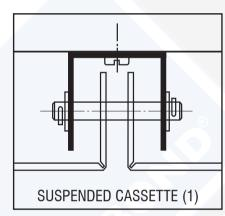


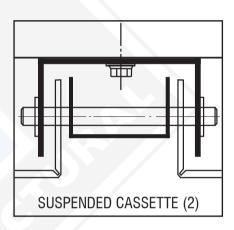
EXAMPLES OF SOME TYPICAL ALUCOBOND® CLADDING TECHNIQUES AND EDGE TREATMENT DETAILS

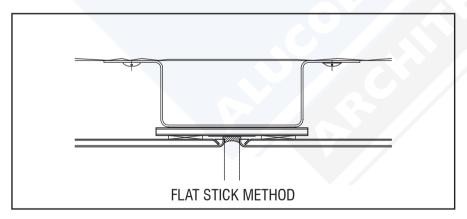




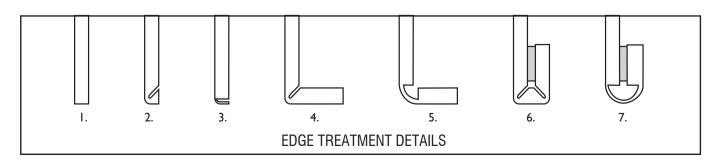








*ALUCOBOND® Architectural recommend edge treatment 2 & 3 for flat stick method if warranty is required from the silicone / sealant manufacturer. If edge detail 1 is used only a limited bond / seal to edge of ALUCOBOND® can be achieved.



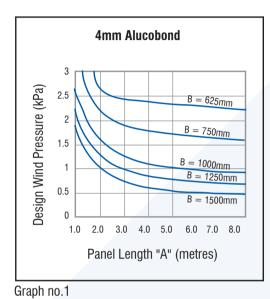
03/12

ALUCOBOND'S DISTINCT ADVANTAGES MAKE SPECIFYING EASY

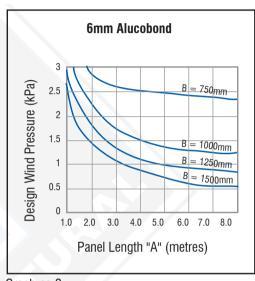


DESIGN WIND LOAD GRAPHS, MAXIMUM PANEL SIZES AND APPROXIMATE PANEL DEFLECTION FOR 4-EDGE SUPPORTED PANELS

1. Maximum Permissible Panel Sizes - For Panels Supported on 4 Sides

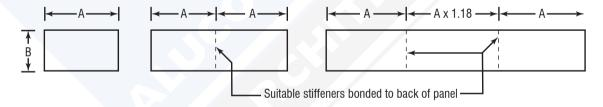


Graphs no.1 and no.2 indicating maximum permissible panel lengths are based on the applicable design wind load (kPa) and required panel width (B). Maximum permissible bending stress = 55 MPa.

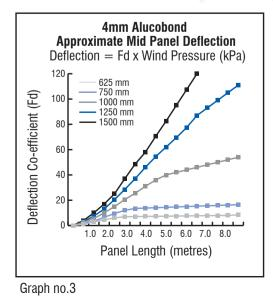


Graph no.2

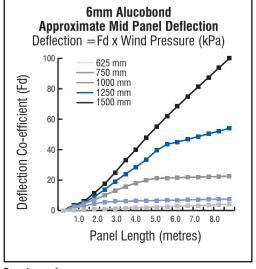
2. Determination of Maximum Unsupported Panel Size



3. Approximate Mid - Panel Deflection for Panels Supported on 4 sides



Graphs no.3 and no.4 indicating the approximate mid-panel deflection for different panel lengths and widths and are based on the results of extensive testing and research.



Graph no.4

ALUCOBOND'S DISTINCT ADVANTAGES MAKE SPECIFYING EASY



ALUCOBOND® ALUMINIUM EXTRUSION PROFILES

